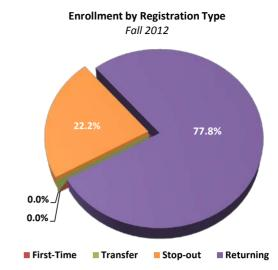


# **Music Composition\***

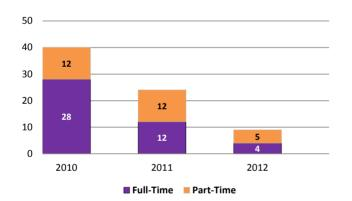
This is a profile of the Associate of Art in Music Composition. The purpose of this document is to highlight the program's enrollments, demographics and outcomes. Enrollment information includes enrollment by attendance, enrollment by registration type, credits enrolled by attendance, and enrollment by gender and race/ethnicity. Outcomes information includes retention rates, graduation rates, transfer rates, degrees awarded by race/ethnicity, and 4-year colleges to which students transferred.



Source: SURE Enrollment File

#### **Enrollment by Attendance**

	2010	2011	2012		
Full-Time	28	12	4		
Part-Time	12	12	5		
TOTAL	40	24	9		



Source: SURE Enrollment File

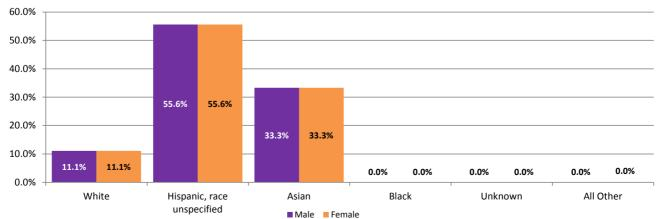
#### **Credits Enrolled by Attendence**

	2010	2011	2012
Full-Time	365	153	54
Part-Time	91	86	40
TOTAL	456	239	94



Source: SURE Enrollment File

## Enrollment by Gender & Ethnicity/Race Fall 2012

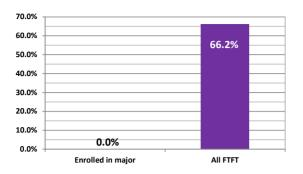


Source: SURE Enrollment File



# **Music Composition\***

# One-Year Retention\*, FTFT, Fall 2011



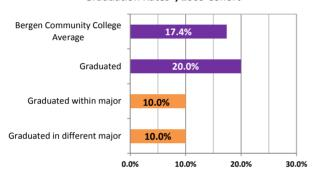
\*One-Year Retention Rate includes First Time Full Time Degree-Seeking Students in the Fall 2011 who re-enrolled in Fall 2012 Source: SURE Enrollment Files

# Transfer Colleges\*, 2009 Cohort

No transfers

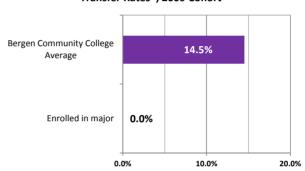
\*Based on transfer schools for students who transferred without graduating between 2009 and 2013 Source: IPEDS, Graduation Rates Survey

#### **Graduation Rates\*, 2009 Cohort**



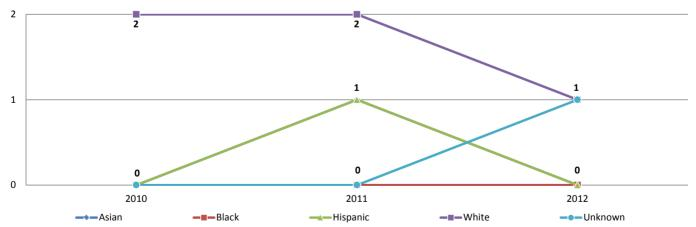
\*Graduation Rates based on First Time Full Time Students who started at BCC in Fall 2009 and were tracked for 3 years (150%) Source: IPEDS Graduation Rates Survey

## Transfer Rates\*, 2009 Cohort



\*Transfer Rates based on First Time Full Time Students who started BCC in Fall 2009 and transferred without graduating within 3 years (150%) Source: IPEDS Graduation Rates Survey

#### Degrees Awarded\* by Race/Ethnicity



\*Certain races excluded from chart because of low numbers

	American Indian	Black	Hawaiian/ P.I.	Asian	White	Two or More	Hispanic	Unknown	TOTAL
2010	0	0	0	0	2	1	0	0	3
2011	0	0	0	1	2	0	1	0	4
2012	0	0	0	0	1	0	0	1	2

Source: SURE Degrees Awarded File \*Program has been discontinued