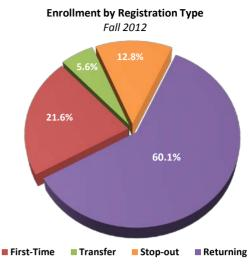
Liberal Arts, General

This is a profile of the Associate of Art in General Liberal Arts. The purpose of this document is to highlight the program's enrollments, demographics and outcomes. Enrollment information includes enrollment by attendance, enrollment by registration type, credits enrolled by attendance, and enrollment by gender and race/ethnicity. Outcomes information includes retention rates, graduation rates, transfer rates, degrees awarded by race/ethnicity, and 4-year colleges to which students transferred.

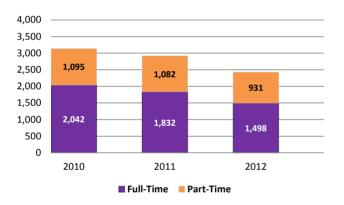
Center for Institutional

Effectiveness

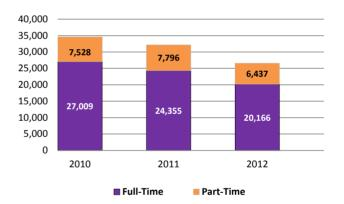


Source: SURE Enrollment File

Enrollment by Attendance								
	2010	2011	2012					
Full-Time	2,042	1,832	1,498					
Part-Time	1,095	1,082	931					
TOTAL	3,137	2,914	2,429					

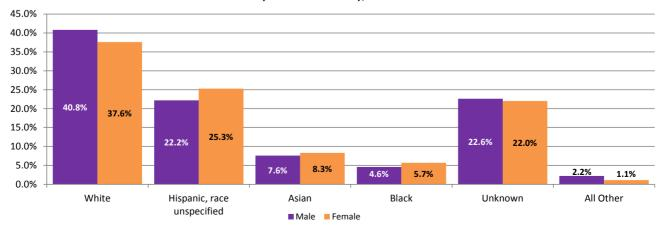


Credits Enrolled by Attendence 2010 2011 2012 27,009 Full-Time 24,355 20,166 Part-Time 7,528 7,796 6,437 TOTAL 34,537 32,151 26,603



Source: SURE Enrollment File



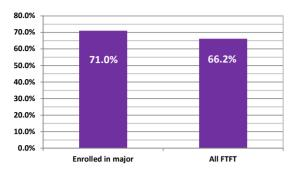


Enrollment by Gender & Ethnicity/Race Fall 2012



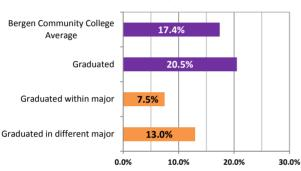
Liberal Arts, General

One-Year Retention*, FTFT, Fall 2011



*One-Year Retention Rate includes First Time Full Time Degree-Seeking Students in the Fall 2011 who re-enrolled in Fall 2012 Source: SURE Enrollment Files

Graduation Rates*, 2009 Cohort



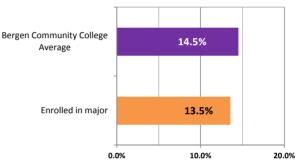
*Graduation Rates based on First Time Full Time Students who started at BCC in Fall 2009 and were tracked for 3 years (150%) Source: IPEDS Graduation Rates Survey

Transfer Colleges*, 2009 Cohort

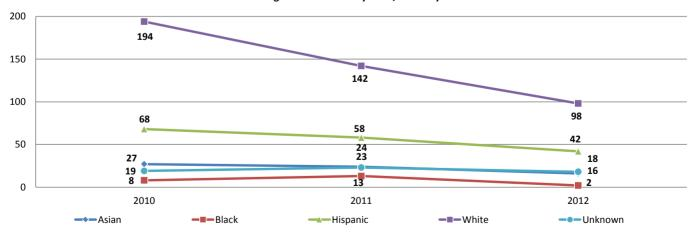
ADAMS STATE COLLEGE BERKELEY COLLEGE BERKLEE COLLEGE OF MUSIC CHEYNEY UNIVERSITY COASTAL CAROLINA UNIVERSITY CUNY HUNTER COLLEGE DEVRY UNIVERSITY EAST STROUDSBURG UNIVERSITY FAIRLEIGH DICKINSON UNIVERSITY FELICIAN COLLEGE FORDHAM UNIVERSITY GEORGIAN COURT UNIVERSITY HOOD COLLEGE IONA COLLEGE KEAN UNIVERSITY MANHATTAN COLLEGE MONTCLAIR STATE UNIVERSITY NEW JERSEY CITY UNIVERSITY NEW JERSEY CITY UNIVERSITY NEW YORK UNIVERSITY RAMAPO COLLEGE OF NEW JERSEY RUTGERS - THE STATE UNIVERSITY OF NJ SETON HALL UNIVERSITY ST PETERS COLLEGE UNIVERSITY OF HOUSTON UNIVERSITY OF MARYLAND UNIVERSITY OF SOUTH FLORIDA WEST CHESTER UNIVERSITY WILLIAM PATERSON UNIVERSITY YESHIVA UNIVERSITY

*Based on transfer schools for students who transferred without graduating between 2009 and 2013 Source: IPEDS, Graduation Rates Survey

Transfer Rates*, 2009 Cohort



*Transfer Rates based on First Time Full Time Students who started BCC in Fall 2009 and transferred without graduating within 3 years (150%) Source: IPEDS Graduation Rates Survey



Degrees Awarded* by Race/Ethnicity

*Certain races excluded from chart because of low numbers

	American Indian	Black	Hawaiian/ P.I.	Asian	White	Two or More	Hispanic	Unknown	TOTAL
2010	1	8	0	27	194	2	68	19	319
2011	0	13	0	24	142	1	58	23	261
2012	0	2	0	16	98	4	42	18	180

Source: SURE Degrees Awarded File