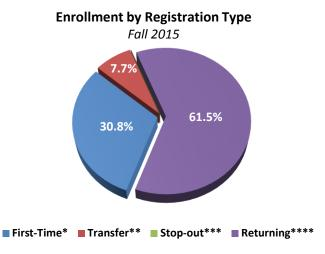
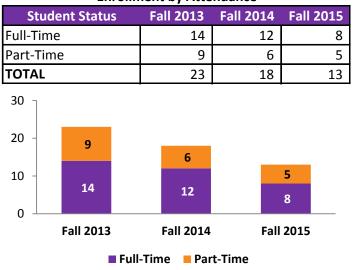


This is a profile of the Associate of Arts (A.A.) in Philosophy. The purpose of this document is to highlight the program's enrollments, demographics, and outcomes. Enrollment information includes enrollment by attendance, enrollment by registration type, credits enrolled by attendance, and enrollment by gender and race/ethnicity. Outcomes information includes retention rates, graduation rates, transfer rates, degrees awarded by race/ethnicity, and 4-year colleges to which students transferred.

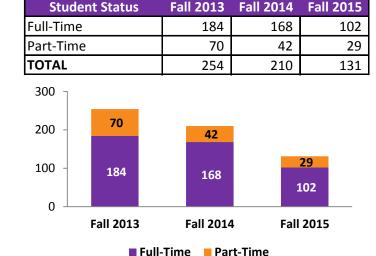


\*New to college \*\*New to Bergen (originally enrolled at different institution) \*\*\*Not enrolled in previous semester \*\*\*\*Enrolled in previous semester Source: SURE Enrollment File

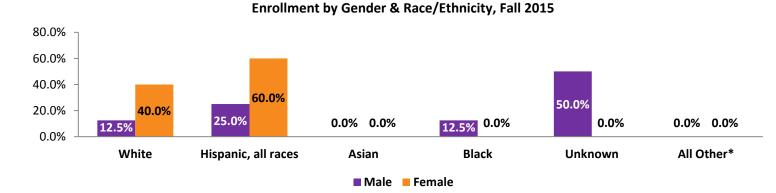


**Enrollment by Attendance** 





### Source: SURE Enrollment File

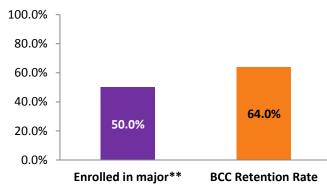


\*All Other category includes American Indian/Alaskan Natives, Hawaiian/Pacific Islanders, Non-Resident Aliens and students who reported two or more races. Source: SURE Enrollment File

## **Credits Enrolled by Attendance**



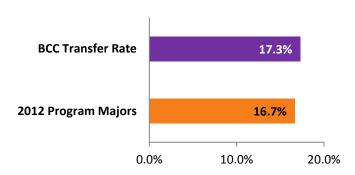
## One-Year Retention, FTFTDS\*, Fall 2014



\*One-Year Retention Rate includes First-Time, Full-Time, Degree-Seeking Students in Fall 2014 who re-enrolled at BCC in Fall 2015. \*\*Students who were First-Time, Full-Time and enrolled in major in Fall 2014 and re-enrolled at BCC in Fall 2015.

Transfer Rates, FTFTDS\*, Fall 2012

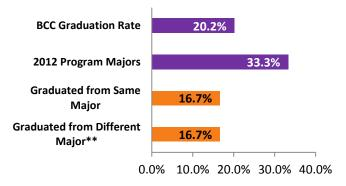
Source: SURE Enrollment File



\*Transfer Rates based on First-Time, Full-Time, Degree-Seeking Students who started at BCC in Fall 2012 and transferred without graduating within 3 years (150%).

Source: IPEDS Graduation Rates Survey

# Graduation Rates, FTFTDS\*, Fall 2012



\*Graduation Rates based on First-Time, Full-Time, Degree-Seeking Students who started at BCC in Fall 2012 and graduated within 3 years (150%).

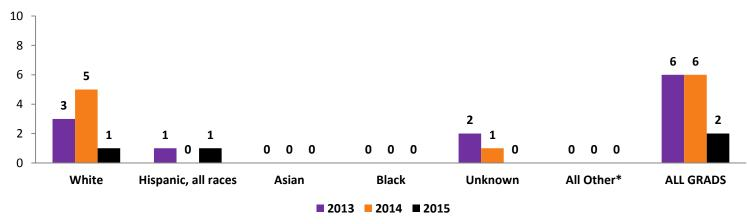
\*\*Most popular major(s) graduated from: AS.PS.GEN (1 grad).

Source: IPEDS Graduation Rates Survey

## Top Transfer Colleges, FTFTDS\*, Fall 2012

COLORADO STATE UNIVERSITY (1 transfer)

\*Transfer Colleges based on transfer schools for First-Time, Full-Time, Degree-Seeking Students who started at BCC in Fall 2012 and transferred without graduating within 3 years (150%). Source: IPEDS Graduation Rates Survey



### Degrees Awarded by Race/Ethnicity

\*All Other category includes American Indian/Alaskan Natives, Hawaiian/Pacific Islanders, Non-Resident Aliens and students who reported two or more races. Source: SURE Degrees Awarded File