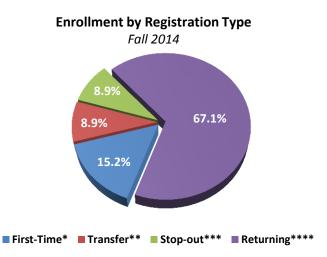
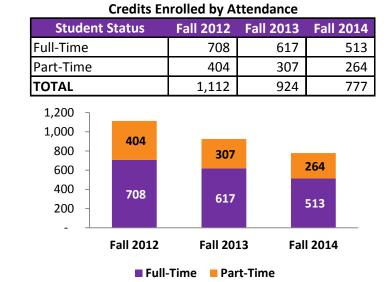
**Paralegal Studies** Center for Institutional Effectiveness AAS.LS.PARALGL, AAS.BUS.PARALGL, AAS.BUS.LEGAL

This is a profile of the Associate of Applied Science in Paralegal Studies. The purpose of this document is to highlight the program's enrollments, demographics and outcomes. Enrollment information includes enrollment by attendance, enrollment by registration type, credits enrolled by attendance, and enrollment by gender and race/ethnicity. Outcomes information includes retention rates, graduation rates, transfer rates, degrees awarded by race/ethnicity and job growth projections for target occupations.



\*New to college \*\*New to Bergen (originally enrolled at different institution) \*\*\*Not enrolled in previous semester \*\*\*\*Enrolled in previous semester

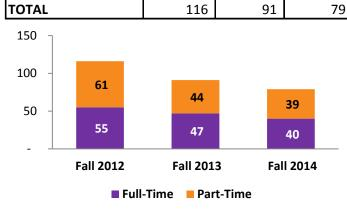
Source: SURE Enrollment File





55

61

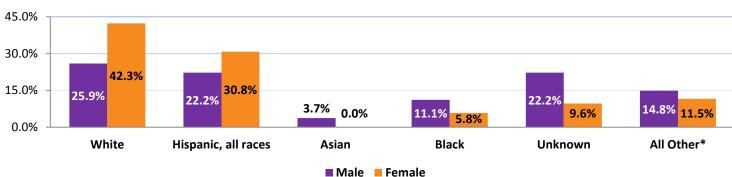


Source: SURE Enrollment File

Full-Time

Part-Time

Source: SURE Enrollment File



Enrollment by Gender & Race/Ethnicity, Fall 2014

\*All Other category includes American Indian/Alaskan Natives, Hawaiian/Pacific Islanders, Non-Resident Aliens and students who reported two or more races. Source: SURE Enrollment File

# Fall 2014

47

44

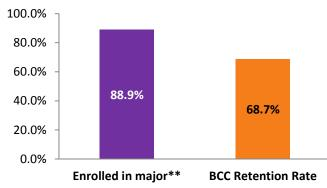
40

39



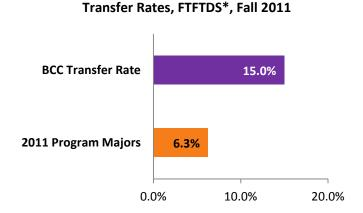
# Paralegal Studies AAS.LS.PARALGL, AAS.BUS.PARALGL, AAS.BUS.LEGAL

# One-Year Retention, FTFTDS\*, Fall 2013



\*One-Year Retention Rate includes First-Time, Full-Time, Degree Seeking Students in Fall 2013 who re-enrolled at BCC in Fall 2014. \*\*Students who were First-Time, Full-Time and enrolled in major in Fall 2013 and re-enrolled at BCC in Fall 2014.

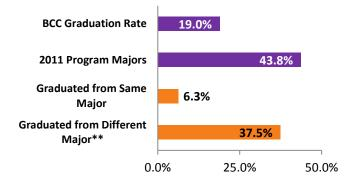
Source: SURE Enrollment File



\*Transfer Rates based on First-Time, Full-Time, Degree Seeking Students who started at BCC in Fall 2011 and transferred without graduating within 3 years (150%).

#### Source: IPEDS Graduation Rates Survey

### Graduation Rates, FTFTDS\*, Fall 2011



\*Graduation Rates based on First-Time, Full-Time, Degree Seeking Students who started at BCC in Fall 2011 and graduated within 3 years (150%).

\*\*Most popular major(s) graduated from: AS.PS.GEN (5 grads), AS.PS.BUS.MKTG (1 grad).

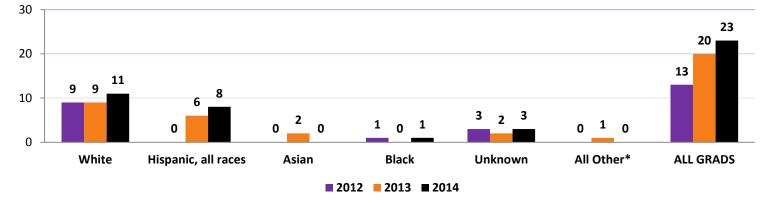
Source: IPEDS Graduation Rates Survey

#### Job Growth for Target Occupations, NYC Metro Area\*

Target Occupation	2014 Jobs	2024 Jobs	% Change
Paralegals and Legal Assistants	23,039	25,115	9.0%
Title Examiners, Abstractors, and Searchers	3,229	3,357	4.0%
Legal Support Workers, All Other	1,942	2,000	3.0%
TOTAL	28,210	30,472	8.0%

\*NYC Metro Area includes: NJ counties: Bergen, Essex, Hudson, Hunterdon, Middlesex, Monmouth, Morris, Ocean, Passaic, Somerset, Sussex, Union NY counties: Bronx, Dutchess, Kings, Nassau, New York, Orange, Putnam, Queens, Richmond, Rockland, Suffolk, Westchester PA counties : Pike

Source: EMSI Economic Modeling, NJ Dept. of Labor



# Degrees Awarded by Race/Ethnicity

\*All Other category includes American Indian/Alaskan Natives, Hawaiian/Pacific Islanders, Non-Resident Aliens and students who reported two or more races. Source: SURE Degrees Awarded File