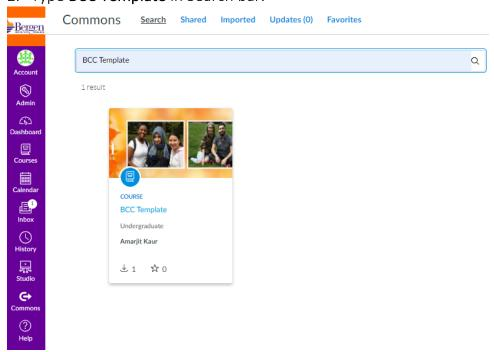
Import BCC Template

Canvas Commons is a repository of digital resources that allows users to share and import content into a course site. The BCC Template is available in Canvas Commons to Bergen users in the Instructor roles. To import BCC template to a blank course shell, see step by step instructions below:

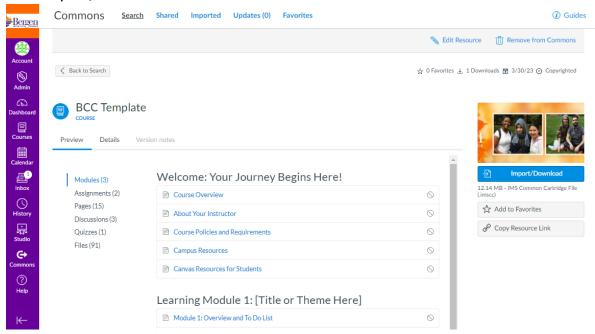
1. Click **Commons** from the global navigation bar.



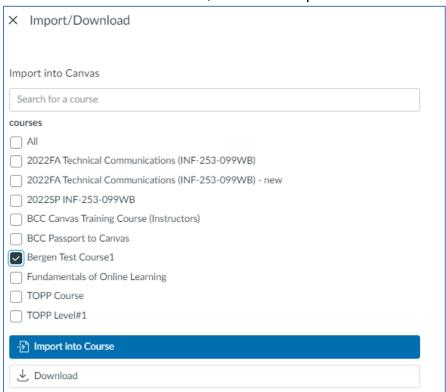
2. Type BCC Template in Search bar.



- 3. Click BCC Template
- 4. Click Import/Download from the resource



5. Search for the course into which you would like to import the BCC Template or select the course from the list. Then, select the **Import into Course**.



You have successfully started the import! It may take a little while to see changes in your course.

Note: If you are copying a converted course to a blank course shell <u>do not</u> import BCC template.